

Audience Profile

JNCCN - JOURNAL OF THE NATIONAL COMPREHENSIVE CANCER NETWORK is a peer-reviewed, indexed medical journal that provides the latest information about best clinical practices, oncology outcomes, and new initiatives in cancer research. JNCCN features updates on the NCCN Clinical Practice Guidelines in Oncology®, review articles elaborating on guideline recommendations, and health services and clinical research papers.

Fields Served:

JNCCN serves fields related to oncology or hematology.

Definition of Recipient Qualification:

Qualified recipients include Physicians, Pharmacists, Nurse Practitioners and Physician Assistants in the fields of Oncology, Hematology, Hematology, Gynecologic Oncology, Radiation Oncology, Surgical Oncology, Internal Medicine; Urology, Pathology, other titles in related specialties; NCCN Guidelines TM Panel Members; and other titled and non-titled personnel.

Harborside Press 94 North Woodhull Road Huntington, NY 11743 Tel. No.: 631.692.0800

Fax No.: 631.692.0805

www.hbside.com



JOURNAL OF THE NATIONAL COMPREHENSIVE CANCER NETWORK

NCCN Guidelines®

NCCN Guidelines® Insights @



This Integrated Database analysis is provided by audativ - Stamats Audience Intelligence. The analysis provides a better understanding and identification of all the media channels the *JNCCN* audience consumes. Tables contained in this report reflect net unique, unduplicated counts of individuals receiving one or more media channels available from the Publisher.

All Data in this report is based on: July 2022



Journal - Age of Source					
	Qualified Within				
Qualification Source	1 Year	2 Years	3 Years	Total	%
Personal Direct Request	6,928	3,888	2,318	13,134	54%
Assoc. Society Membership	1,616	0	0	1,616	7%
Assoc. Rosters and Directories; Business directories; Manufacturer's, distributor's, and wholesaler's lists.	9,756	0	0	9,756	40%
Total Qualified Audience	18,300	3,888	2,318	24,506	100%


Journal		
JNCCN Qualified Audience	Copies	
January 2022	24,427	
February 2022	24,428	
March 2022	24,500	
April 2022	24,574	
May 2022	24,576	
May 2022 Highlights	24,576	
June 2022	24,503	
July 2022	24,506	
Average	24,511	

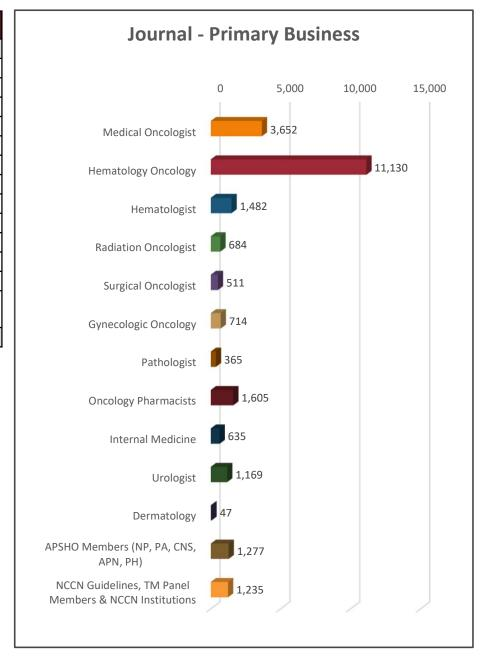






Journal - Primary Business			
Title	Copies	%	
Medical Oncologist	3,652	15%	
Hematology Oncology	11,130	45%	
Hematologist	1,482	6%	
Radiation Oncologist	684	3%	
Surgical Oncologist	511	2%	
Gynecologic Oncology	714	3%	
Pathologist	365	1%	
Oncology Pharmacists	1,605	7%	
Internal Medicine	635	3%	
Urologist	1,169	5%	
Dermatology	47	0%	
APSHO Members (NP, PA, CNS, APN, PH)	1,277	5%	
NCCN Guidelines, TM Panel Members & NCCN Institutions	1,235	5%	
Total Qualified Audience	24,506	100%	




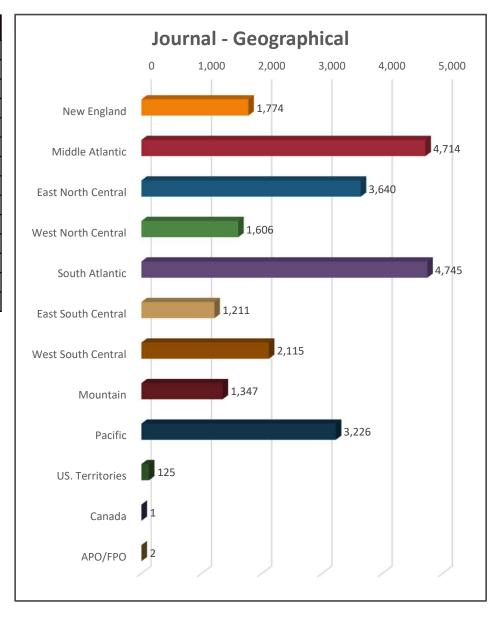






Journal - Geographical			
Region	Copies	%	
New England	1,774	7.2%	
Middle Atlantic	4,714	19.2%	
East North Central	3,640	14.9%	
West North Central	1,606	6.6%	
South Atlantic	4,745	19.4%	
East South Central	1,211	4.9%	
West South Central	2,115	8.6%	
Mountain	1,347	5.5%	
Pacific	3,226	13.2%	
US. Territories	125	0.5%	
Canada	1	0.0%	
APO/FPO	2	0.0%	
Total Qualified Audience	24,506	100%	









WEBSITE and E-NEWSLETTER

E-Newsletter		
Date	E-table	
01/27/22	84,191	
01/20/22	84,370	
01/06/22	84,485	
01/13/22	84,563	
02/10/22	84,914	
02/24/22	84,983	
02/17/22	85,124	
03/31/22	85,411	
03/24/22	85,545	
03/17/22	85,679	
03/10/22	85,836	
03/03/22	85,951	
04/28/22	86,134	
04/21/22	86,245	
04/14/22	86,416	
05/26/22	86,653	
05/05/22	87,034	
06/09/22	88,866	
07/07/22	112,227	
07/28/22	115,284	
07/21/22	115,467	
07/14/22	116,139	
Average	90,978	

Source: Higher Logic (US Only)

Website			
WWW.JNCCN.ORG	Pageviews	Sessions	Users
Jan 2022	44,666	30,079	23,749
Feb 2022	45,773	30,864	24,836
Mar 2022	52,057	32,249	25,505
Apr 2022	49,043	30,837	24,313
May 2022	40,685	27,161	21,239
Jun 2022	42,645	28,015	21,561
Jul 2022	37,178	25,841	20,370
Average	44,578	29,292	23,082

Source: Google Analytics (US Only)






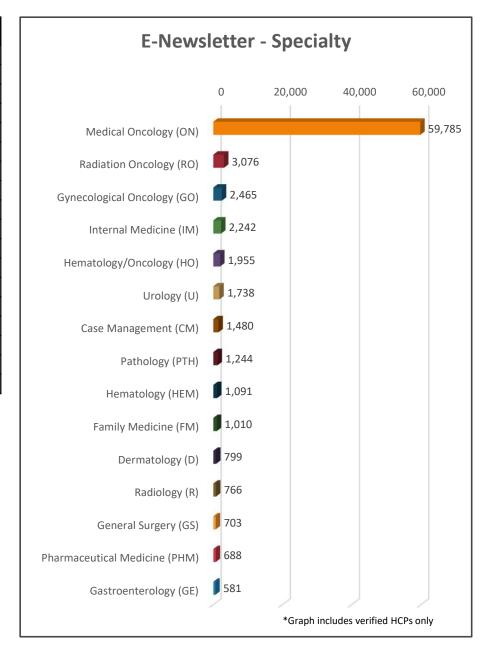




E-Newsletter - Specialty			
Title	Copies	%	
Medical Oncology (ON)	59,785	52%	
Radiation Oncology (RO)	3,076	3%	
Gynecological Oncology (GO)	2,465	2%	
Internal Medicine (IM)	2,242	2%	
Hematology/Oncology (HO)	1,955	2%	
Urology (U)	1,738	2%	
Case Management (CM)	1,480	1%	
Pathology (PTH)	1,244	1%	
Hematology (HEM)	1,091	1%	
Family Medicine (FM)	1,010	1%	
Dermatology (D)	799	1%	
Radiology (R)	766	1%	
General Surgery (GS)	703	1%	
Pharmaceutical Medicine (PHM)	688	1%	
Gastroenterology (GE)	581	1%	
Other + Unknown	35,661	31%	
Total Qualified Audience	115,284	100%	

Source: Blueconic (US Only)










Audience Summary - Channels		
Journal - Average Qualified Audience	24,511	
E-Newsletter - Average # Contacts	90,978	
Website - Average # Users	23,082	





23,082

JNCCN BET

JOURNAL OF THE NATIONAL OR ACCUSANCE INCIDENCE OF THE NATIONAL COMPREHENSIVE COMPREHEN

